Hello New Sixers! Hi my name is Crystal, and I am a Peer Advisor at Sixth College Academic Advising. Today, I'm going to help you navigate the New Student site to help you with two things, (1) secure your orientation spot, and (2) fill out your academic information.



College Welcome

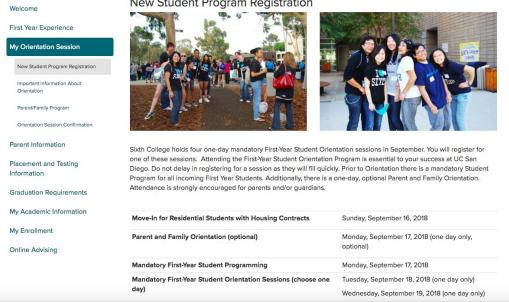
Nelcome

Verify Emai

How to Procee

Congratulations and welcome from the faculty, staff and students of Sixth College! We are delighted that you will be joining us as a Sixth College student. Sixth College draws its creative inspiration from the interdisciplinary examination of culture, art and technology. We will be providing you with the resources and skills to become an engaged and dynamic global citizen. Through the College's

To secure your orientation spot, go through the New Student Site to find the "My Orientation Session" tab.



Here, you'll find important dates to keep in mind when planning your orientation day. Mandatory orientation programming is listed here; be sure to choose one orientation session to attend later that week. Keep in mind that both programs are **mandatory** and not only will help you familiarize yourself with

New Student Program Registration

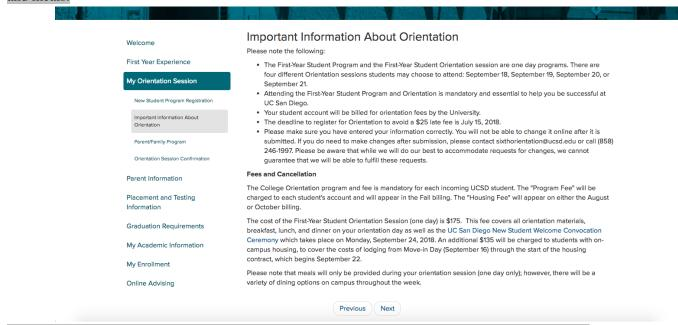
Sixth college and UCSD, but also allow you to meet other students.

My Academic Information		
	Move-In for Residential Students with Housing Contracts	Sunday, September 16, 2018
My Enrollment Online Advising	Parent and Family Orientation (optional)	Monday, September 17, 2018 (one day only, optional)
	Mandatory First-Year Student Programming	Monday, September 17, 2018
	Mandatory First-Year Student Orientation Sessions (choose one	Tuesday, September 18, 2018 (one day only)
	day)	Wednesday, September 19, 2018 (one day only)
		Thursday, September 20, 2018 (one day only)
		Friday, September 21, 2018 (one day only)
	The mandatory First-Year Student Orientation program will provide yo student life in your new Sixth College community. The following prog	
	 Meet the Provost of Sixth College and learn how the theme of 1 Hear from the Residential Life staff regarding policies and proc provided to students living on campus. The Sixth College Student Affairs staff will share information re programs that are designed to enhance your out-of-classroom 	edures, safety issues, staff support, and program's garding involvement opportunities and co-curricular
	 Learn about graduation requirements and academic expectation 	ans from the Sixth College Academic Advising staff

- Learn about graduation requirements and academic expectations from the Sixth College Academic Advising staff.
- Take a tour of campus.Enjoy entertainment and socialize with other Sixth College students!



Under the "important information about orientation" tab, you'll see the orientation date options to choose from. Also know that the cost of orientation is listed here, where the price covers orientation materials and meals.



For those who will live on campus, an additional cost will be charged for the costs of days between Move-In Day and the start date of the housing contract.

Welcome	Important Information About Orientation
Weldonie	Please note the following:
First Year Experience	• The First-Year Student Program and the First-Year Student Orientation session are one day programs. There are
My Orientation Session	four different Orientation sessions students may choose to attend: September 18, September 19, September 20, o September 21.
New Student Program Registration	 Attending the First-Year Student Program and Orientation is mandatory and essential to help you be successful at UC San Diego.
Important Information About	 Your student account will be billed for orientation fees by the University.
Orientation	 The deadline to register for Orientation to avoid a \$25 late fee is July 15, 2018.
Parent/Family Program	 Please make sure you have entered your information correctly. You will not be able to change it online after it is submitted. If you do need to make changes after submission, please contact sixthorientation@ucsd.edu or call (8
Orientation Session Confirmation	246-1997. Please be aware that while we will do our best to accommodate requests for changes, we cannot guarantee that we will be able to fulfill these requests.
Parent Information	Fees and Cancellation
	The College Orientation program and fee is mandatory for each incoming UCSD student. The "Program Fee" will be
Placement and Testing	charged to each student's account and will appear in the Fall billing. The "Housing Fee" will appear on either the Augu
Information	or October billing.
Graduation Requirements	The cost of the First-Year Student Orientation Session (one day) is \$175. This fee covers all orientation materials, breakfast, lunch, and dinner on your orientation day as well as the UC San Diego New Student Welcome Convocation
My Academic Information	Ceremony which takes place on Monday, September 24, 2018. An additional \$135 will be charged to students with on- campus housing, to cover the costs of lodging from Move-in Day (September 16) through the start of the housing
My Enrollment	contract, which begins September 22.
my chronnent	Please note that meals will only be provided during your orientation session (one day only); however, there will be a
Online Advising	variety of dining options on campus throughout the week.

Before we move forward, REMEMBER: the deadline to register for Orientation to avoid a \$25 late fee is found here – and you can see where I just highlighted.

Also, next in this section, be sure to add your parent and/or guardian's information on the Parent and Family Orientation section in order to invite them to register. This will be the only opportunity to do so.





Verify Email

How to Proceed

Congratulations and welcome from the faculty, staff and students of Sixth College! We are delighted that you will be joining us as a Sixth College student. Sixth College draws its creative inspiration from the interdisciplinary examination of culture, art and technology. We will

Sixth College draws its creative inspiration from the interdisciplinary examination of culture, art and technology. We will be providing you with the resources and skills to become an engaged and dynamic global citizen. Through the College's

In this section, you'll confirm your Orientation session registration; it will ask you for the following information, such as on-campus housing, your t-shirt size, the appropriate date that fits most with your schedule and other accommodation; and also Parent/Family Program invitation.

Welcome	Orient	ation Sessi	on Cor	nfirmation			
First Year Experience	ORNT_F	REG_TOP_NFR	S				
My Orientation Session		ge Orientation Progr ent's account and wi				t. The program fee w	ill be charged to
New Student Program Registration	The housir	ng fee, when applica	able for Orie	entation, will appea	ar on your student bi	lling statement.	
Important Information About Orientation							
Parent/Family Program	On-Ca	mpus Housing					
Orientation Session Confirmation	Have yo	u applied for on-ca	mpus hous	ing for the acader	nic school year?		
Orientation Session Confirmation	 Yes 						
Parent Information	⊖ No						
Placement and Testing							
Information	Orienta	ation T-shirt					
Graduation Requirements							
My Academic Information		our t-shirt size					
	Small	zes are US standard	¢				
My Enrollment							
Online Advising	Although	we make our best effor	t to accommo	date everyone, we ar	e unable to guarantee y	our t-shirt size.	
	Orienta	ation Sessions					
	Select	Date(s)	Length	Program Fee	Housing Fee	Early Lodging	Parent Session
						A	A
	Orient	tation Sessions					
	Select	Date(s)	Length	Program Fee	Housing Fee	Early Lodging	Parent Sessio
	0	September 18	1 day	\$175	\$135	Unavailable	Open
	0	September 19	1 day	\$175	\$135	Unavailable	Open
	•	September 20	1 day	\$175	\$135	Unavailable	Open
	0	September 21	1 day	\$175	\$135	Unavailable	Open
	Accor	nmodations					
	ORNT		ATIONS	_BLURB			🖍 (ATS or
	weeks					or disability, make yo to make the best eff	
	Dietan	Restrictions		Allergies		Disability Acc	ommodations
	Glut			Dairy		Assistance w	
	Vega			Eggs		mobility	
	Vege	etarian		Peanuts		Closed capti	ons/Real time
						captioning	
	Other	er dietary restriction		Seafood		Large print	

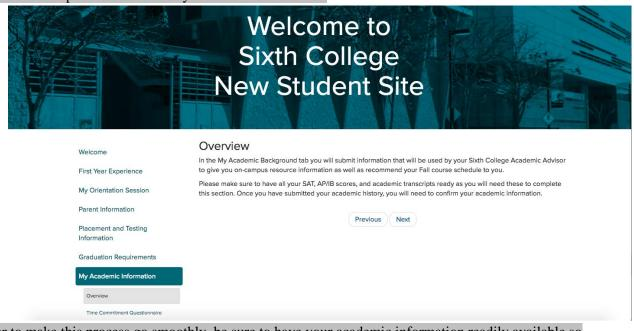
	ctions below.
Step 1 Provide at least one parent/family member's email be sent*.	address where the invitation to Parent and Family Orientation wil
	ge to register for Parent and Family Orientation using the link
found in the email invitation.	
	onfirmation once they have completed online registration and
submitted payment	
*If you are not inviting anyone to register for a Par email address below	rent and Family Orientation program, you may enter your own
*If you are not inviting anyone to register for a Par email address below	rent and Family Orientation program, you may enter your own ity to invite your parent/family member to attend a Parent and Parent/Family Member Email (required)
"If you are not inviting anyone to register for a Par email address below Do not skip this step. This is your only opportun Family Orientation program.	ity to invite your parent/family member to attend a Parent and
If you are not inviting anyone to register for a Parenial address below Do not skip this step. This is your only opportun Family Orientation program. Parent/Family Member Name (required)	ity to invite your parent/family member to attend a Parent and Parent/Family Member Email (required)

After you "save registration," make sure that everything looks good and once you confirm that all your information is correct; congrats! You've secured your orientation spot!

Welcome	Orientation Session Confirmation
First Year Experience	Good job! You have confirmed your orientation registration.
My Orientation Session	On-Campus Orientation Confirmation
New Student Program Registration	Name Sixth-Test Student
Important Information About Orientation	PID 6666N
Parent/Family Program	You have selected to attend the session on Thursday, September 20, 2018 . If you need to change your orientation session, you may do so by clicking "Edit registration" below.
Orientation Session Confirmation	
Parent Information	Please note that you may change your session only once. If you need to make any changes beyond your one allowed opportunity, you must contact your Undergraduate College directly and an additional fee may be applied.
Placement and Testing	uppricu.
Information	Edit registration
Graduation Requirements	
My Academic Information	You have indicated that you HAVE applied for on-campus housing for the academic school year.
My Enrollment	T-shirt size L
Online Advising	Orientation Billing
	Program Fee \$175
Waiting for stark.ucsd.edu	Housing Fee \$135 Students without a housing contract will not be charged housing fees.

Graduation Requirements					
My Academic Information	You have indicate	d that you HAVE app	lied for on-campus h	housing for the acad	emic school year.
My Enrollment	T-shirt size L				
Online Advising	Orientation Bil	ling			
	Program Fee	\$175			
	Housing Fee	\$135	Students without a ho	ousing contract will not b	be charged housing fees.
	Total Bill	\$310			
	Accommodatio				
	Accommodatio	ons			
	Dietary Restricti No dietary restrict		Allergies No allergies		Disability Accommodations No accommodations needed
	Explanation		Explanation		Explanation
	Devent/Cuerdi	an /Comily Invitati			
	Parent/Guardia	an/Family Invitati	on		
	Name Tracy Cruz			Email tlcruz@ucsd	l.edu
	Name			Email	
	Expected Numbe	r of Family Member	s Attending	1	
Waiting for stark.ucsd.edu	1ditional Cor	nments			

Another important requirement to complete on the new Student site is the "My Academic Information" tab. It is essential to complete this portion so that Sixth College academic advisors can use this information to help them recommend your Fall class schedule.



In order to make this process go smoothly, be sure to have your academic information readily available so you can input it onto the site. Be sure to have: (1) your SAT scores, (2) AP/IB scores, and academic transcripts. So, let's get started. First, be sure to fill out the time commitment questionnaire.

	New Student Site
Welcome First Year Experience My Orientation Session Parent Information Placement and Testing Information Graduation Requirements Overview Time Commitment Questionnaire Academic Background Placement Testing Confirmation	Time Commitment Questionnaire TRAN_AFTER_SURVEY Thank you for taking this short survey. Your answers will help us send identify on campus resources that you should know about and access. Previous Next
My Enrollment	

And next, we can actually fill out your academic background.

Fill out your declared major and if you consider switching your major, it'll give you information on if the major is capped or not. So for this example, you see that the bio-engineering major is capped, and they'll give you more information to figure out how to switch your major from there.

Also, another important thing about filling out your academic information, is filling out your AP and IB tests. So, for example, if you knew that you took AP Calculus AB, and that your official score is 5, everything will be good to go. However, for example, if you took AP Chemistry and you're not really sure about your score, you can say "official score unknown, expected score is 4." Although you don't know your official score, this will still help academic advisors help plan for your classes in the fall quarter.

My Orientation Session	Major Informat	lion					
Parent Information	Declared major	Biolo	ду				
Placement and Testing Information	Proposed major	Gene	ral Biology				
Graduation Requirements	Pre-medical, dent pharmacy	tal, or Yes, o	considering it				
My Academic Information	phannacy						
Overview	AP/IB Tests						
Time Commitment Questionnaire	You self-reporte	You self-reported the following test scores:					
Academic Background	Test						
Placement Testing	AP Calculus AB AP Chemistry		Officia	Official score unknown, expected score is 4			
Confirmation			5-Offi	5-Official Score			
My Enrollment	vy Enrollment						
Online Advising	Transfer Courses						
	You self-reported the following transfer courses:						
	Department	Course #	Course Title	Units	Term	School Name	
	biobioakjdfs	150	calculus	12	FA18	asdasa	
	asdas	asdas	asda	asd	asd	asdasd	

Next, if you've taken transfer courses at a community college, I'll work you through inputting transfer course information. Say that you took a calculus course at a community college. For this example we will use San Diego Mesa Community College, where we put the department as "math," the course as "150." Also we put the course title, the number of units and the term. And so here is an example you can use when inputting your own transfer course information.

Next, you may fill out the next section if you've completed *Advanced Tests*, also known as "A-levels." And if you have additional comments, be sure to fill them out below.

After you've looked at everything you can save your academic background.

After you confirm everything; congrats! You finished filling out your academic information. The next

step will to be to wait for your Fall quarter recommendations. Thanks for listening!

